TechPaper

Emergency lighting batteries Main battery types for use in self-contained emergency lighting



TRIDONIC

Content

Main battery types	NiCd batteries	2
	NiMH batteries	4
	LiFePO4 batteries	L
Main battery types		
Comparison for a typical application		5
Battery charging methods	Constant current charging (CC)	6
	Multi-level constant current charging (MLCC)	6
	Intermittent charging (IC)	7
	Voltage dependent constant current charging (VC)	7
	Charging methods of Tridonic emergency LED drivers	7
Testing of emergency lighting batteries		
		0
Quality and testing at Tridonic		8
Quality and testing at Tridonic Transportation of emergency lighting batteries	Transportation at Tridonic	ع ج
	Transportation at Tridonic Explanation of used warning signs	
Transportation of emergency lighting batteries	•	9
Transportation of emergency lighting batteries Safety regulations for the transportation of LiFePO ₄ batteries	•	9
Transportation of emergency lighting batteries Safety regulations for the transportation of LiFePO ₄ batteries Storage of emergency lighting batteries	•	9

Introduction



When the general artificial lighting fails, orientation must still be ensured in buildings for staff and visitors alike. Accordingly, there are legal provisions governing the equipment and dimensioning of emergency lighting installations that will be activated when there is a mains voltage failure. Various systems are suitable to supply emergency lighting installations with electricity in event of a power failure: self-contained, group battery, central battery, power generators or high-security mains.

Self-contained emergency luminaires have a battery built in as a power source. If the mains voltage fails, the emergency luminaire automatically switches to the battery supply. Different types of batteries are available for use in a self-contained emergency luminaire. The most commonly used batteries are NiCd, NiMH and LiFePO₄ and all of them have specific characteristics. The following chapters explain the differences in the battery types utilised in the Tridonic product portfolio.

Main battery types NiCd, NiMH and LiFePO₄ batteries

NiCd batteries

NiCd battery technology has been used for a long time in self-contained emergency lighting. NiCd batteries use nickel oxide hydroxide and cadmium as electrodes. Due to the toxicity and the hazardous nature of cadmium, NiCd batteries have a negative impact on the environment. They are banned from use in most applications, excluding medicine, military and emergency installations, having mostly been replaced by NiMH batteries. Even though they are banned in such a broad spectrum of applications, there are no signs that the European Union (EU) will restrict their use in emergency lighting. The key benefit of NiCd batteries is that they are very robust and, when compared to NiMH batteries, they are able to withstand higher temperatures and are more durable in harsh environments.

The biggest design challenge when using NiCd batteries is their low energy density which makes the battery larger in size for a given energy in comparison with the other technologies mentioned below. This means that they are not suitable for small luminaire designs. Alternatively the battery can be placed outside the luminare in a suitable enclosed housing.

NiMH batteries

The NiMH battery has a ~30 % higher energy density than NiCd batteries, offering the possibility of smaller luminaire designs. Compared to NiCd batteries, NiMH batteries are not as durable in harsh environmental conditions and need a different, microcontroller controlled charging method (e.g. multilevel charge or intermittent charge) to achieve higher temperature ratings.

Characteristics:

- Very robust: Suited for high temperatures (up to 55 °C)
- __ Design life: 4 years
- ___ Storage time: up to 12 months from production date
- Critical to the environment due to Cadmium content
- ___ Larger dimensions compared to the other battery types

Characteristics:

- Suited for high temperatures (up to 55 °C) depending on the used charge algorithm
- Design life: 4 years
- ___ Storage time: up to 12 months from production date
- __ Non-critical to the environment no heavy metal content
- Higher energy density compared to NiCd batteries

LiFePO₄ batteries

In the whole battery market, from big energy storage for photovoltaic systems to small handheld devices, there is a movement from wellknown technologies, which were used for decades, to the relatively new lithium based technologies.

The main benefits of lithium based technologies are a very high energy density, and a long lifetime up to twice that of the NiCd or NiMH batteries.

When using lithium batteries there are some points that have to be considered. There have been reports about possible risks of the lithium technology, which are mostly caused by the chemical reactivity of some lithium technologies.

To ensure safety in operation, Tridonic have been testing several lithium batteries of different chemical compositions since 2013, with regard to performance over lifetime and possible safety issues in terms of high temperature, flames and mechanical damage. The 18650 LiFePO₄ cell which is used in the Tridonic batteries stood out due to its good performance and safety in all of the performed tests. This battery was recently introduced into the product range and will be extended to most of Tridonic's emergency LED driver portfolio.

Characteristics:

- $_$ Suited for high temperature operation (up to 55 °C)
- __ Design life: 4 years at 55 °C
 - 8 years at 35 °C
- ___ Storage time: up to 12 months from production date
- ___ Higher energy density than NiCd and NiMH batteries
- Non-critical to the environment no heavy metal content

Main battery types Comparison for a typical application

The following table shows an emergency solution with the three different Battery types for the same LED driver and LED module combination.

	NiCd batteries	NiMH batteries	LiFePO, batteries				
LED driver		LC 17W 250-700mA flexC C EXC (28000693)					
LED module	CLE G3 160mm 3000lm 840 ADV (89602857)						
Emergency LED driver							
	EM converterLED BASIC 202	NiCd/ NiMH 50V (89800558)	EM converterLED BASIC 202 MH/LiFePO4 50V (89800575)				
Battery	C Lind	AL AND AL	8				
	Accu-NiCd 2A 55 (89800092)	Accu-NiMH 4Ah 2A CON (28002316)	Accu-LiFePO4 2A CON (28002318)				
Cell voltage	1.2V	1.2V	3.2 V				
Cell capacity	4 Ah	4 Ah	1.5 Ah				
Cell count	2	2	2				
Wiring of cells	Series	Series	Parallel				
Cell dimensions	32.5 x 60.5 mm	18.3 x 90 mm	18 x 65 mm				
Battery energy	9.6 Wh	9.6 Wh	9.6 Wh				
Case temperature range to ensure 4 years design life	+5 +55 °C	+5 +45 °C	+5 +55 °C				
Case temperature range to ensure 8 years design life	not available	not available	+5 +35 ℃				
Energy consumption per year	19,3 kWh	19,3 kWh	12,5 kWh				
Light output in emergency mode	~ 290 lm	~ 290 lm	~ 290 lm				

TechPaper emergency lighting

Battery charging methods Comparision of CC, MLCC, IC and VDCC


To ensure the reliable operation of emergency lighting in the case of a power failure, the batteries must be charged and ready to use at any given point in time and different charging methods are available to serve this need. Tridonic emergency control gears use one of the following battery charging methods:

- _ Constant current charging (CC)
- Multi-level constant current charging (MLCC)
- _ Intermittent charging (IC)
- ___ Voltage dependent charging (VDCC)

NiCd and NiMH batteries can be charged with CC and MLCC. With MLCC, the batteries can be used with a higher temperature in operation. IC can be used if it is necessary to increase the temperature further on NiMH batteries. All of these charging methods are time based. To use LiFePO4 batteries, a constant measurement of the voltage is required. This is done only with the VC, which was introduced specifically for the use with LiFePO4 batteries.

Constant current charging (CC)

Constant current charging (CC) is the easiest way to charge a battery. It is suitable for NiCd and lower temperature NiMH applications. Constant current charging means that the battery will be constantly charged with the same current. Within 24 hours the battery is charged



to 100%. Afterwards the battery remains being charged with the same current to ensure permanent 100% state of charge. The result of using this method is that the wasted energy from the constant charging heats up the battery.

Battery chemistry	Cell capacity	Case Temperature range
NiCd	4.2 / 4.5 Ah	+5 +55 °C
NIINAL I	2.2 Ah	+5 +50 °C
NiMH	4 Ah	+5 +40 °C

Multi-level constant current charging (MLCC)

Multi-level constant current charging (MLCC) is designed to reduce the recharge time and reduce the self-heating when the battery is fully charged. MLCC is suitable for NiCd and medium temperature NiMH applications.

In general MLCC has three different charging states:

__ Initial Charge:

The Initial Charge mode is automatically activated by the emergency unit when a new battery is connected to the unit. In this mode the battery is charged to 100%. When the battery is fully charged the emergency unit switches automatically into the Trickle Charge mode.


__ Fast Charge:

The Fast Charge mode is automatically activated when the battery is discharged or partly discharged. The exact time depends on the charging state of the battery after the discharge. When the battery is fully charged, the emergency unit switches automatically into Trickle Charge mode.

____ Trickle Charge:

In the Trickle Charge mode, the battery is charged with a low current. It is designed to keep the battery fully charged without overcharging it to a high extent. The advantage of the lower Trickle Charge current is that the self-heating of the battery is reduced, making it possible to use the battery in higher environment temperatures when compared to the constant current charging.

Battery chemistry	Cell capacity	Case Temperature range
NiCd	4.2 / 4.5 Ah	+5 +55 ℃
	2.2 Ah	+5 +50 °C
NiMH	4 Ah	+5 +45 °C



< 24h

Intermittent charging (IC)

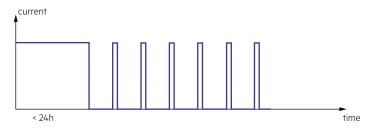
With intermittent charging (IC) it is possible to allow higher battery temperatures with NiMH batteries. Similar to the multi-level constant current charging, there are three different charging modes:

_ Initial charge:

The initial charge mode is automatically activated by the emergency unit when a new battery is connected to the unit. In this mode the battery is charged to 100%. When the battery is fully charged the emergency unit switches automatically into the trickle charge mode.

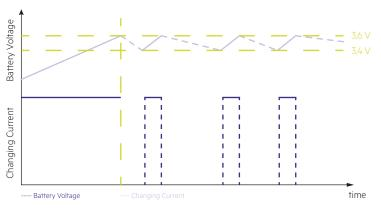
__ Fast charge:

The fast charge mode is automatically activated when the battery is discharged or partly discharged. The exact time depends on the charging state of the battery after the discharge.



Voltage dependent constant current charging (VDCC)

Voltage dependent constant current charging monitors the voltage level and switches the charging on and off depending on the battery voltage. With this, the charging time can be minimised which makes voltage dependent constant current charging the most energy efficient charging method.



Charging methods of Tridonic emergency LED drivers

Tridonic offers emergency control gear that uses all four charging methods. Information on which charging method is used for a specific emergency control gear can be found in the respective data sheet.

When the battery is fully charged, the emergency unit switches automatically into trickle charge mode.

_ Trickle charge:

In the trickle charge mode of IC, the battery is charged with a pulsed current which is designed to keep the battery fully charged without overcharging it at a high extent. The advantage of the pulsed trickle charge current is that the self-heating of the NiMH battery is further reduced. Due to this lower self heating it is possible to use the battery in higher temperature environments compared to the constant current and multi-level constant current charging.

Tridonic emergency control gears use the IC charging method to charge the battery in trickle charge state for 4 minutes with a constant current, followed by a 16 minute pause.

Cell capacity	Case Temperature range
2.2 Ah	+5 +55 ℃
4 Ah	+5 +50 °C
	2.2 Ah

Unlike MLCC and IC there are no different charging modes. The two possible states are charging and not charging.

When the battery is connected for the first time, it is charged until the nominal voltage of 3.6 V is reached. At this voltage the charging stops. Because of self-discharge, batteries will slowly lose energy if they are not charged. If the voltage falls beneath

3.4 V, the charging starts again. This process repeats itself. Voltage dependent charging is only suitable for LiFePO4 batteries. LiFePO4 batteries from Tridonic have an inbuilt protection against overcharging to ensure safe operation.

Battery chemistry	Cell capacity	Case Temperature range	Design life
		+5 +35 °C	8
		+5 +40 °C	7
LiFePO ₄	1.5 Ah	+5 +45 °C	6
		+5 +50 °C	5
		+5 +55 °C	4

Please note that all batteries and the associated charging methods mentioned here refer to those used by Tridonic products and are only applicable to them.

Testing of emergency lighting batteries Quality and testing at Tridonic



Emergency lighting is a safety-relevant issue and, because of this, there are strict standards to adhere to, of which the most relevant are the luminaire standard IEC 60598-2-22 and the component standard for self-contained emergency lighting IEC 61347-2-7. Differences in the performance of batteries are not only due to different battery chemistries, but stem from differences in the quality of each individual cell. To ensure that all batteries meet the requirements applicable to them, Tridonic does not only rely on the manufacturer's assurances, but conduct extensive tests on batteries before adding them to the product portfolio. These tests are carried out by Tridonic and also by external, independent and certified test houses that specialise in battery testing.

The results of these tests define which batteries have the high quality required for inclusion in the Tridonic portfolio.

The high standard of these battery tests are reflected in the fact that less than 5% of all tested batteries do, in the end, survive all test phases. Only these batteries qualify for the Tridonic emergency battery portfolio and many that, according to the manufacturers also meet all requirements, are rejected.

This rigorous selection process ensures that Tridonic batteries offer the highest level of safety and reliability. The following diagram shows the selection process for batteries in more detail.

Qualification

Search criteria:

- ICEL 1010 E50 & other life test data or certificates
- Signed battery certificates IEC 62133
- IEC 61951-1 / -2
- ___ BASF licensing agreement

Testing

Metallurgy and chemical breakdown:

- __ Detailed cell analysis
- Screening analysis
- _ Anode reserve
- __ CT scan analysis
- _ Chemical analysis
- _ Cross section
- ___ Breakdown analysis
- _ Calorimetry testing

Approval

Application test:

Tridonic internal qualification tests against compatible control gears

- Battery certificates
- Supplier audit
- _ Ongoing monitoring
- Cell design report

When a battery is selected, a Declaration of Design (DoD) is created in conjunction with the supplier before the product is added to Tridonic's portfolio. The Declaration of Design includes the specification of usage, which mainly consists of the lifetime determining parameters temperature, charge cycles, deep discharge and storage time.

Transportation of emergency lighting batteries Safety regulations for the transportation of LiFePO₄ batteries

The UN Model Regulations define any cells and batteries, cells and batteries contained in equipment, or cells and batteries packed with equipment, containing lithium in any form as Class 9 Dangerous Goods (miscellaneous dangerous substances and articles) and are assigned under UN Nos. 3090, 3091, 3480, or 3481 as appropriate. Therefore any LiFePO4 batteries or luminaires containing LiFePO4 batteries are subject to the transport regulations set out by the Model Regulations and more specifically:

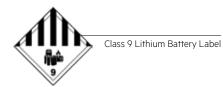
- Road transport ADR (The European Agreement concerning the International Carriage of Dangerous Goods by Road)
- __ Sea transport IMDG (International Maritime Dangerous Goods Code)
- Air transport IATA DGR (International Air Transport Association Dangerous Goods Regulations)

Another important document is the UN Manual of Tests and Criteria, more specifically Part III sub-section 38.3 "Lithium metal and lithium ion batteries". This document sets out criteria, test methods, and procedures to be used for classification of dangerous goods. All lithium cells and batteries must be of the type proved to meet the requirements of each test specified in this document. This is more commonly referred to as a "UN 38.3 Certificate".

Transportation at Tridonic

By default, Tridonic transports batteries by road and sea freight. The biggest advantage of this type of shipment is the higher charge level of the batteries that is permitted (air freight limits UN3480 to 30% state of charge). The higher charge level allows batteries to be stored longer before being used for the first time. The regulations for the transportation of luminaires with Tridonic emergency drivers and LiFePO4 batteries have to be checked individually.

Explanation of packaging labels



Lithium Battery Mark



Cargo Aircraft Only label

- For LiFePO4 batteries you will need to consider the following UN numbers: _____ UN 3480 – Lithium Ion Batteries
 - This will typically be used when transporting batteries by themselves, for example to be used as spares/replacement or when being delivered to yourself from Tridonic.
- ___ UN 3481 Lithium Ion Batteries Contained In Equipment This will typically be used when transporting luminaires where the battery is installed inside of the luminaire itself.
- ____ UN 3481 Lithium Ion Batteries Packed With Equipment This will typically be used if the battery being transported is not installed inside the luminaire however they are contained inside the same package, for example the EM ready2apply.

Storage of emergency lighting batteries Guidelines for the storage of batteries



When batteries are stored they need to be in an open circuit state, which means that they are not connected to any load and also not being charged. In this state they tend to lose any previously applied charge and therefore discharge themselves. The exact rate of self-discharge depends largely on the battery type and environmental conditions such as temperature and humidity. For all batteries from Tridonic, the following rules for storage apply:

- Storage time: <6 months resp. <12 months depending on the storage temperature
- ___ Avoid atmosphere with corrosive gas
- __ Disconnect batteries before storage or delivery
- ___ Avoid the storage of discharged batteries
- Store batteries within the required humidity and temperature ranges

Long-term storage in open circuit conditions leads to battery self discharge and deactivation of the chemical components. That is why for NiCd and NiMH batteries it could be necessary to charge and discharge the batteries a few times to recover the initial performance.

There are no universal regulations for the storage of batteries although individual insurance companies can require certain measures to be observed so, to ensure that all of the required measures are taken, please get in contact with your insurance company.

TechPaper emergency lighting

Naming of emergency lighting batteries Explanation of abbreviations

Tridonic product names follow a predefined scheme. Knowing and understanding the logic behind it, helps to read important information about the product from the name. This chapter explains the naming of Tridonic emergency lighting batteries.

Scheme of naming

The naming of Tridonic emergency lighting batteries, for example ACCU-LiFePO4 3.6Ah 2A 2S1P CON, is divided into a total of six blocks. Spaces or hyphens serve as separation between the blocks. Each of these blocks conveys information about one specific aspect. These individual aspects are core naming, battery technology, capacity, number of cells, cell wiring and additional information.

The following illustration gives an overview of the naming blocks.

		N	amir	ng			Ba	ttery	/ tecl	nnole	ogy			Ca	ipaci	ty		Nu bei ce	r of	(Cell v	virin	g			A	dditio	onali	infor	mati	on		
Number of digite	A	А	А	А	А	В	В	В	В	В	В	В	С	С	С	С	С	D	D	Е	Е	Е	Е	F	F	F	F	F	F	F	F	F	F
Number of digits		1	Max.	5				1	Max.	7				1	4ax.	5		Ma	x. 2		Ma	x. 4						Max	k. 10				
Accu NiCd	A	С	С	U	-	Ν	i	С	d									2	А					5	5								
Accupack NiCd	Р	А	С	К		Ν	i	С	d									3	D					С	0	Ν							
Accu NiMH	A	С	С	U		Ν	i	М	Н				4			А	h	5	С					С	0	Ν							
Accupack NiMH	Р	А	С	К		Ν	i	м	н				2		2	А	h	4						С	0	Ν							
Accu LiFePO4	A	С	С	U		L	i	F	е	Р	0	4	9			А	h	5	А														
Accu LiFePO ₄	A	С	С	U		L	i	F	е	Ρ	0	4	3		6	А	h	6	А	2	S	2	Р	С	0	Ν							
Accupack LiFePO4	Р	А	С	К		L	i	F	е	Ρ	0	4	1		5	А	h			3	S	2	Р	С	0	Ν		R	2	А		S	М

For each EM battery naming max. 40 digits are allowed

Naming of emergency lighting batteries Explanation of abbreviations

The following tables explain the meaning of the individual naming block codes.

Naming

Indicator		I	Namo	9		Explanation
А	А	С	С	U	-	Simple battery
А	Ρ	А	С	К		Battery in housing

Battery technology

Indicator	Name	Explanation
В	NiCd	Nickel-Cadmium
В	NiMH	Nickel-Metalhydrid
В	LiFePO ₄	Lithium-Ironphosphat

Capacity

Indicator	Name	Explanation
С	Capacity	Unit = Ah

Number of cells

Indicator	Name	Explanation
D	Numer of cells	Number of cells

Cell wiring

Indicator	Name	Explanation
E	Cell wiring	Serial and parallel wiring

Additional information

Indicator	Name	Explanation
F	50	High temperature opera-
		tion up to 50 °C possible
F	55	High temperature opera-
		tion up to 55 °C possible
F	CON	With plug connector
F	R2A	ready2apply specific
F	R2A SM	ready2apply SM specific
		(SM = "Surface Mount")

Abbreviations such as "2S1P", "2S2P" or "3S2P" stand for the type of circuitry of cells. The numerical value in front of "S" indicates how many cells are connected in series The numerical value in front of "P" indicates how many cells are connected in parallel

NiCd and NiMh cells are connected in series. LiFePO₄ are either connected in parallel or combined in parallel and series

TechPaper emergency lighting

Naming of emergency lighting batteries Calculation of voltage and capacity

1.5 Ah cells (18650) are all connected in parallel, resulting in a constant voltage of 3.2 V. The capacity is 1.5 Ah per cell and increases with the number of cells. Example: 1.5 Ah (per cell) x 6 cells = 9.0 Ah (total capacity)

With 3.6 Ah cells (26650), the capacity and the voltage depend on the type of connection. This is indicated in the naming. The capacitance and voltage can be calculated as follows:

Article no	Name	Explanation
28003814	ACCU-LiFePO4 3.6Ah 2A 2S1P CON	2 cells in series (2S), one piece in array in parallel (1P).
		Voltage: 2 cells at 3.2 V in series = 2×3.2 V = 6.4 V
		Capacity: constant capacity (3.6 Ah)
28003815	ACCU-LiFePO4 7.2Ah 4A 2S2P CON	2 cells in series (2S), two pieces in parallel arrangement (2P).
		2 cells of 3.2 V each in series = $2 \times 3.2 \text{ V} = 6.4 \text{ V}$
		Capacity: 2 pieces arranged in parallel: 2 x 3.6 Ah (per cell) = 7.2 Ah
28003816	ACCU-LiFePO4 7.2Ah 6A 3S2P CON	3 cells in series (3S), two pieces in parallel arrangement (2P).
		3 cells at 3.2 V in series: 3 x 3.2 V = 9.6 V
		Capacity: 2 pieces arranged in parallel: 2 x 3.6 Ah (per cell) = 7.2 Ah

Present worldwide

AUSTRALIA

Tridonic Australia Pty Ltd 2/7 Millner Ave Horsley Park, NSW 2175 Australia T +61 2 9832 6600 F +61 2 9832 6688 www.tridonic.com infoau@tridonic.com

AUSTRIA

Tridonic GmbH & Co KG (Headquarters) Färbergasse 15 6851 Dornbirn, Austria T +43 5572 395-0 F +43 5572 20176 www.tridonic.com sales@tridonic.com

Tridonic GmbH & Co KG Sales Austria Archenweg 58 6022 Innsbruck, Austria T +43 512 3321 554 F +43 512 3321 995554 www.tridonic.com vertrieb.austria@tridonic.com

CHINA

Tridonic (Shanghai) Co., Ltd. (Headquarters) Room 602, Buliding B Zhongshan International Plaza No. 789 Tianshan Road Shanghai, 200335, China T +86 21 52400 599 F +86 21 52400 230 www.tridonic.com china@tridonic.com

Tridonic (Shanghai) Co., Ltd. Beijing Branch Room 1207, No. 3, Yard 1 Tian Xin Street, Fang Shan District Beijing, 102446, China T +86 10 6522 6163 F +86 10 6522 7003 www.tridonic.com china@tridonic.com

Tridonic (Shanghai) Co., Ltd. Guangzhou Branch Room 505, R & F Profit Plaza 76 Huangpu Xi Road, Tianhe District Guangzhou, 510623, China T +86 20 3839 2483 F +86 20 3839 2482 www.tridonic.com china@tridonic.com

FRANCE

Tridonic France SARL 8 Rue de Bruxelles ZI Krafft 67150 Erstein, France T +33 3 88 59 62 70 F +33 3 88 59 62 75 www.tridonic.fr info.france@tridonic.com

GERMANY

Tridonic Deutschland GmbH Edisonallee 1 89231 Neu-Ulm Germany T +49 731 176629-0 F +49 731 176629-15 www.tridonic.de vertrieb.deutschland@tridonic.com

ITALY Tridonic Italia srl

Via G. Savelli, 86 35129 Padova Italy T +39 049 89 45 127 www.tridonic.it vendite.italia@tridonic.com

KOREA

Tridonic Korea LLC Mark Kim #808 HanHwa BizMetro II 551-24 Yangcheon-ro Gangseo-gu Seoul Republic of Korea (South) T +82 10 9922 3878 www.tridonic.kr mark.kim@tridonic.com

MALAYSIA

Tridonic Malaysia Sdn Bhd V03-10-01 Designer Office, Lingkaran SV, Sunway Velocity, Cheras 55100 Kuala Lumpur Malaysia T +60 3 2733 6485 Www.tridonic.com asean@tridonic.com

MIDDLE EAST

Tridonic Middle East (FZE) Warehouse LB 4 Blue Shed Area, JAFZA North, Jebel Ali PO, Box 17972 Dubai, United Arab Emirates T +971 4 8833 664 F +971 4 8833 665 www.tridonic.ae sales.middleeast@tridonic.com

NEW ZEALAND

Tridonic New Zealand PO Box 71134, Rosebank Auckland 1348 27 Jomac Place, Avondale Auckland 1026 T +64 9820 1119 F +64 9820 4471 www.tridonic.com sales@tridonic.co.nz

POLAND

Tridonic Rep. Office Poland Poland www.tridonic.com marek.michalski@tridonic.com

PORTUGAL

Tridonic Portugal, Unipessoal Lda. Rotunda Engenheiro Edgar Cardoso, 23, piso 8 Vila Nova de Gaia 4400-676 Portugal T +351 938 448 467 www.tridonic.com ventas@tridonic.com

SINGAPORE

Tridonic S. E. A. Pte Ltd 158 Kallang Way #06-02 349245 Singapore T +65 6749 9071 F +65 6293 3700 www.tridonic.com asean@tridonic.com

SOUTH AFRICA

Tridonic SA (Pty) Ltd Unit A7, Centurion Business Park Cnr. Bosmansdam Road & Democracy Way Milnerton, SA, 7441 South Africa T +27 21 110 5687 www.tridonic.com info@tridonic.com

SPAIN

Tridonic Iberia, S.L. Calle Carpinteros nº 8, 2a 28670 Villaviciosa de Odón Spain T +34 916 162 095 www.tridonic.es ventas@tridonic.com

SWITZERLAND

Tridonic AG Obere Allmeind 2 8755 Ennenda Switzerland T +4155 645 4747 www.tridonic.ch vertrieb.schweiz@tridonic.com

TURKEY

Tridonic Aydınlatma TİC.LTD. ŞTİ. Kemankeş Mah., Necatibey cad. Akçe Sok., Akçe Han 10 34420 Karaköy / Beyoğlu Istanbul, Turkey T +90 212 244 78 05 F +90 212 244 78 06 www.tridonic.com satis@tridonic.com

UNITED KINGDOM

Tridonic UK Limited Unit 5 Cherrywood Chineham Business Park Stag Oak Lane, Chineham RG24 8WF Basingstoke Hampshire United Kingdom T +44 1256 374300 www.tridonic.com enquiries.uk@tridonic.com

USA

Tridonic Inc. USA 3300 Route 9W Highland, NY 12528 United States www.tridonic.us sales.us@tridonic.com

Headquarters

Tridonic GmbH & Co KG Färbergasse 15 | 6851 Dornbirn, Austria T +43 5572 395-0 | F +43 5572 20176 www.tridonic.com | sales@tridonic.com

