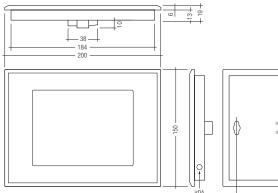
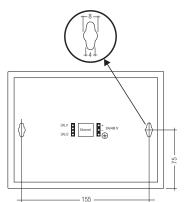
# e-touchPANEL











The e-touch**PANEL** is fully compatible with the DALI system. It is able to control and monitor up to 120 indidual DALI based emergency units such as the TridonicAtco PRO emergeny devices. Function tests and duration tests can be scheduled in accordance with the local regulations.

#### e-touchPANEL:

- Emergency management system for 120 DALI emergency units (60 per DALI circuit)
- Colour touch screen (5.7")
- User-friendly application software
- Communication via standard Internet Browser

### **Control functions:**

- Calendar-controlled function and duration test
- Simply reading of the system status

- Easy downloading of the test protocol to PC (using irDA or Ethernet)
- User-defined labelling of groups and devices
- Software updates with PC via irDA or Ethernet interface.

The e-touch**PANEL** fully supports the patented TridonicAtco EZ easy address system which makes addressing of DALI emergency systems simple and foolproof.

# **DALI system functions:**

- Addressing
- Grouping

# Additional Interface:

Ethernet

# Applications:

• For small to medium sized systems

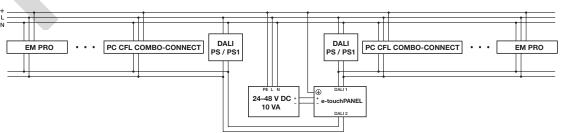
# Assembly/Installation:

- Simple fixing with two screws at the back
- The e-touch**PANEL** is connected to the mains power supply
- The e-touchPANEL is connected to the DALI bus
- External DALI bus supply needed
- DALI is not SELV the installation instructions for low voltage therefore apply.

# Designed according to:

EN 55011	EN 61000-3-2
EN 55015	EN 61000-3-3
EN 55022	EN 61000-6-2
EN 60730	EN 61547

V	24139117 230/240
· ·	220/240
· ·	220/240
	230/240
Hz	50/60
W	10
-	Touchpanel (5.7 " / 320 x 240 / 256 colours)
-	irDA interface / Ethernet
-	DALI
-	2
-	120 (60 per DALI circuit)
mA	2
°C	0–50
kg	0.92
mm	200 x 150 x 20
mm	155
	IP 20
	SK I
	Hz W mA °C kg mm



① For further technical information please visit www.tridonicatco.com

