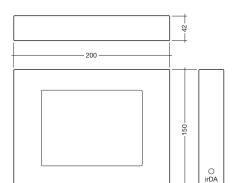
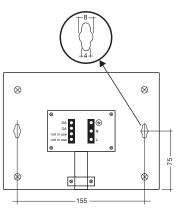
e-touchBOX







RoHS

The e-touchBOX is fully compatible with DALI systems and is able to control and monitor 60 individual DALI based emergency units such as the TridonicAtco emergency series of devices. Function tests and duration tests can be fully scheduled in accordance with local regulations.

e-touchBOX:

- Emergency management system for 60 DALI emergency units with integrated DALI bus supply
- Colour touch screen (5.7 ")
- User-friendly application software

Control functions:

- Calendar-controlled function and duration test
- · Simply reading of the system status
- Simple to use graphical user interface

· Easy downloading of the test protocol to PC (using irDA)

User-defined labelling of groups and devices. Software updates with PC via irDA interface.

The e-touch**BOX** fully supports the patented TridonicAtco EZ easy address system which makes addressing of DALI emergency systems simple and foolproof.

DALI system functions:

- Addressing
- Grouping

Applications:

• For small to medium sized systems

Assembly/Installation:

- The e-touchBOX is connected to the DALI bus and to the mains power supply
- No external DALI bus supply needed
- Simple fixing with two screws at the back
- DALI is not SELV the installation instructions for low voltage therefore apply.

Designed according to:

EN 55011 EN 55015

EN 55022

EN 60730

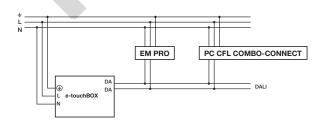
EN 61000-3-2

EN 61000-3-3

EN 61000-6-2

EN 61547

		e-touch BOX
		24139015
voltage	V	110-240
frequency	Hz	50/60
mains supply power	W	10
-	-	Touch panel (5.7" / 320 x 240 / 256 colours)
-	-	irDA interface
-	-	DALI
addresses for emergency modules	-	60
max. current	mA	200
ambient temperature ta	°C	0-50
-	kg	0.92
-	mm	200 x 150 x 42
-	mm	155
		IP 20
		SK I
	frequency mains supply power addresses for emergency modules max. current ambient temperature ta	frequency Hz mains supply power W



① For further technical information please visit www.tridonicatco.com

